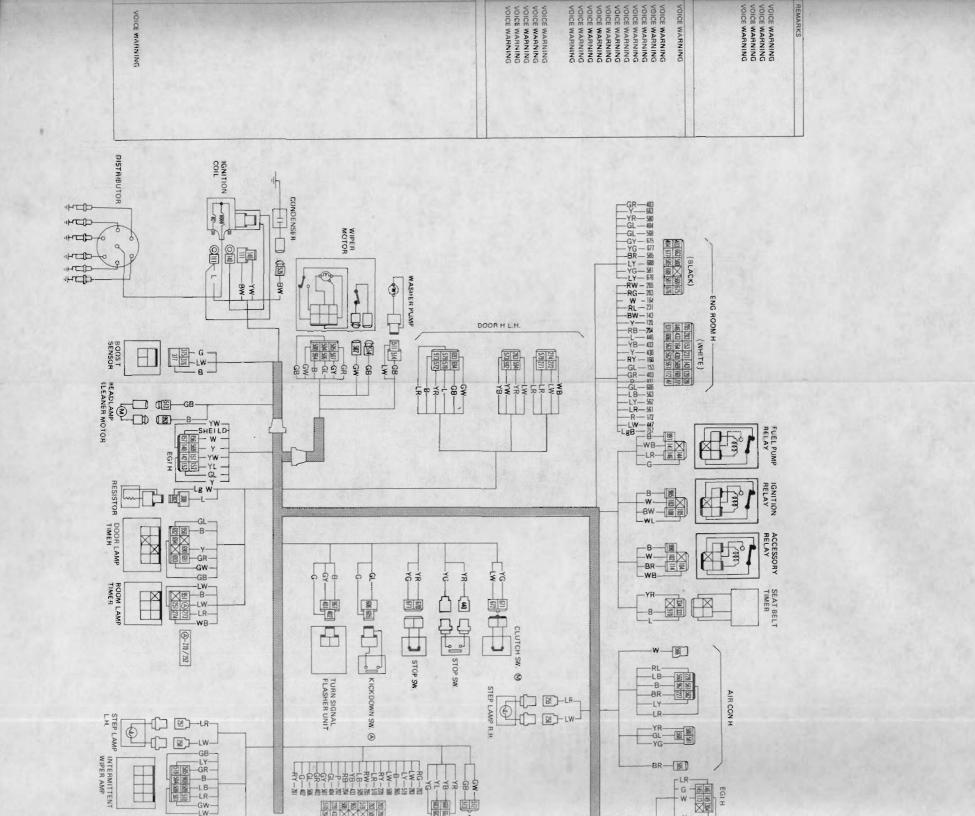



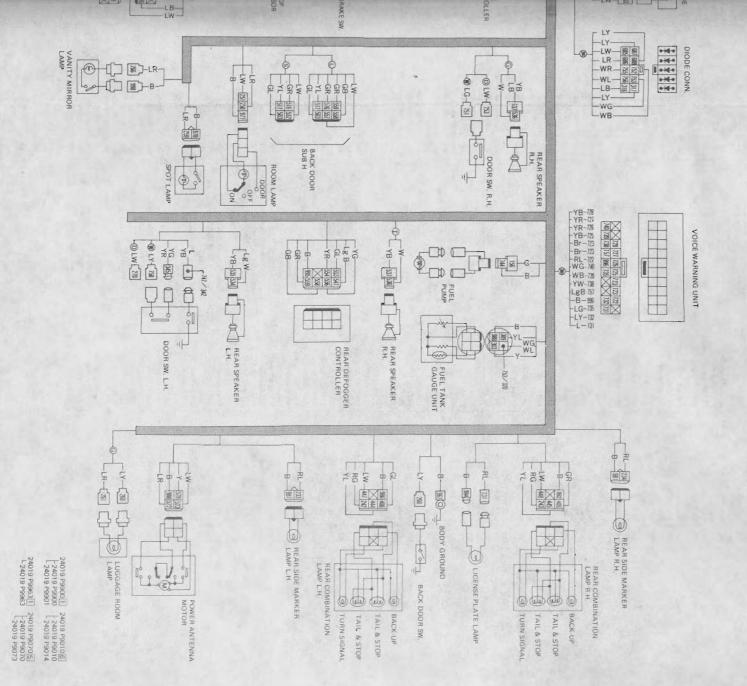
1983 DATSUN 280ZX MAIN HARNESS (TURBO)

276	275	274	272	271	270	261	260	258	267	255	253	252	252	250	243	241	240	234	233	231	229	228	221	220	205	204	202	201	200	173	171	164	160	157	153	151	149	145	144	142	141	120	116	111	110	108	105	104	102	101	100	100
280 рооя н вн рооя н сн		LUPN SUPN	450		ROOM L TIMER	10.00	LUGGAGE ROOM L	STEP LAMP LH	293	STEP I AMP RH	270	ROOM LAMP TIMER	ROOM LAMP TIMER	F/BLOCK	242	233	233	233	COMB SW	233	CONSOLE H	233	AIRCON H	F/BLOCK	204 COMB SW	COMB SW	F/BLOCK COME SW	F/BLOCK	LIGHTING SYSTEM	EGI H	300 ENG BOOM H	ENG ROOM H 440	F/BLOCK	EGI H FUEL PUMP SUB H	ENG RDOM H	INST H	145	144	FUEL PUMP HELAY	120	110	IGN COT	101	IGN SW	F/LINK	143	F/BLOCK	FISLOCK	566	100	ENG ROOM H	ENGINE ELECTRICAL SYSTEM
270 282	DOOR H BY	DOOR H LH	251 ROOM L TIMEN	DOOR H LH	DIODE BOX/DOOH SW LH	LUGGAGE RODM L	E/DOOR SW	SPOT I AMP	STEP LAMP LH	SIEF LAMP NH	DIODE	DIDDE CONN	DIODE BOX	BOOM LAMP	RA COMB L RM	TAIL & STOP L SENSOR	KEY LAMP	LICENSE LAMP	SIDE M LAMP LH	ENG ROOM H	227 227	AIRCON H	INST H	COMB SW	INST H	ENG ROOM H	ENG ROOM H	COMB SW	E /BI OCK	INT BLOWER TANK	INT BLOWER TANK	IT3 INT BLOWER LANK	ENG HOOM H	EGI H	EGIH	EGIH	EGIH	EGIH	FUEL PUMP SUB H	EGI H	FUEL PUMP RELAY	EGI H	F/BLOCK	ACC HELAY	IGN SW	IGN RELAY	IGN RELAY	ACC RELAY	IGN RELAY	F/BLOCK	FILINK	
						212 SEATER MODEL	242 SEATER MODEL				VOICE WAIRNING	2 SEATER WITH VOICE WARNING	2 SEATER WITH WARNING DISPLAY																																						The second se	
513	511	510	509	507	506	505	503	502	5	500	447	445	444	440	433	421	420	412	411	410	406	404	403	401	400	382	381	377	375	371	361	345	343	341	340	334	333	326	321	321	317	317	316	315	308	307	304	302	300	283	-	187
H/LAMP CLEANER SW WIPER MOTOR	WASHER TANK	COMB SW	COMB SW	COMB SW	COMB SW	INT WIPER AMP	F/BLOCK	500	F/BLOCK	ACCESSORY SYSTEM	ENG ROOM H	444	TAIL & STOP L SENSOR	STOP SW	ENG ROOM H	F/BLOCK	405	HAZARD SW	HAZARD SW	F/BLOCK	404	COMB SW	COMB SW	HAZARD SW	F/BLOCK	300 SIGNAL SYSTEM	INST H	INST H	INST H	INST H	CONSOLE H	300 SM LH	233	DIODE BOX	410	SEAT BELT TIMES	400	334	INST H	INST H	DIODE CONN	DIQUE BOX	DIODE BOX	DIODE BOX	IGN COIL	273	INST H	RESISTOR	F/BLOCK	METER GAUGES AND WARNING SYSTEM	DCOR H RH	STEP L RELAY
R SW																			402	HAZARD SW	RR COMB L LH	ENG ROOM H	ENG ROOM H	T/SIGNAL F/UNIT	HAZARD SW	HOLD RELAY	HOLD RELAY	BOOST S AMP	BOOST S AMP	IGN SW	TAIL & STOP L SENSOR	CONSOLE H	DIODE BOX	DOOR SW LH	STRG LOCK SW	INT CHIME	SEAT BELT TIMER	INST H	252	316	260		DIODE CONN	253	TANK UNIT GAUGE	INST H	EGI H	TANK L	ALM IN	INING	STE	279

REMARKS	NO.	INST H	TO B/DOOR SUB H	REMARKS	NO.	COMB SW FROM	ASCD CONTROLLER
	517	INST H	B/DOOR SUB H		685	COMB SW	DIODE CONN
	520	F/BLOCK (FI)	CONSOLE H		685	561 DIODE CONN	DIODE CONN 688
	521 522	CONSOLE H	MOTOR ANTENNA		688	DIODE CONN	ENG ROOM H
	523	CONSOLE H	MOTOR ANTENNA		690	430 DOOR H RH	DOOR L TIMER
	525	273 ANTENNA RELAY	CONSOLE H		697	DOOR H RH	DOOR L TIMER
	527	ANTENNA RELAY	300 MOTOR ANTENNA		693	DOOR H LH	DOOR L TIMER
	529	ANTENNA RELAY	250		700	SUPPLEMENTAL NUMBER	VIAU UNIT
2+2 SEATER WITH VOICE WARNING	534	CONSOLE H	SPEAKER LH		722	535	V/W UNIT V/W UNIT
MODELS WITH WARNING DISPLAY	536	CONSOLE H	SPEAKER RH		725	V/W UNIT	V/W UNIT
242 SEATER WITH VOICE WARNING	537	535	SPEAKER RH		726	V/W UNIT	CONSOLE H
2+2 SEATER	540	F/BLOCK	CONSOLE H		728	V/W UNIT	CONSOLE H
2 SEATER MODEL	546	ANTENNA RELAY	590 RR DEF RELAY	DIGITAL METER	732	750	V/W UNIT
	547	RR DEF CONTROLLEM	RR DEF RELAY	DIGITAL METER	735	751	V/W UNIT
	550	F/BLOCK	INST H	DIGITAL METER	739	752	VW UNIT
	552	INST H	H BUS ROOD/B	EXCEPT DIGITAL METER	740	753	V/W UNIT
NING DISPLAY	553	RR DEF CONTHOLLER	INST H	CIGHAC MELEN	750	DIODE BOX	DOOH SM LH
WARNING DISPLAY	555	57	INST H	DIGITAL METER	751	DIODE	PARKING B SW
WARNING DISPLAY	556	557 RH DEF RELAY	BIDOOR SUB H	DIGITAL METER	763		TANK UNIT GAUGE
	558	RR DEF CONTROLLER	B/DOOR SUB H	DIGITAL METER	755		DIODE CONN
	560	F/BLOCK	AIRCON H	DIGITAL METER	757	V/W UNIT	ENG ROOM H
MODEL	561	AIRCON H	ENG ROOM H		760		CONSOLE H
	562	AIRCON H	ENG ROOM H	Contraction of the second seco	900	GROUND	
	566	101	AIRCON H		931	INST H	ENG ROOM H
CANADA MODEL	568	ENG ROOM H	EGI H		950		973
ADA MODEL	570	105	CIACUIT BRAKER		951	STOP L RELAY	008 008
and the second s	577	572	DOOR H RH		960		931
	578	DOOR H LH	DOOR H RH		962	AIRCON H	931
	580	667	V/N UNIT		963	ASCD RELAY WIPER MOTOR	596
	585	667	V/N UNIT		965	COMB SW	931
	590	520	REMOCON M SW LH		966	TISIGNAL FRINT	965
	591	598 SEMOCON M SWILH	DOOR H LH		896	INJ CHIME	965
	593	REMOCON M SW LH	DOOR H LH		969		965
	594	REMOCON M SW LH	DOOR H LH		971	DOOR H RH	931 904
	969 Cec	REMOCON M SW RH	DOOR H RH		973		
	597	REMOCON M SW RH	DOOR H RH		975 976	REMOCON M SW RH	983
	599	598	DOOR H LH		977		961
	600	SUPPLEMENTAL NUMBER			978	1 00	866
	605	300 K D 644	K D SW	A/T	186 186	SIDE M LAMP RH	961
	607	K U SW 233	TORCON IND LAMP	~	982	70	961
	608	IORCOH IND LAMP	227		983		961
	660	400 INST 1	ASCO CONTEOLLER		985	IGN RELAY	962
	662	ASCD CONTAGLLER	INST H		986	-	961
	663	662	ENG ROOM H		88		986
	664	ASCD RELAY	INST H		Sign	MOTOR ANTENNA	931
	668	151 COMB SW	ASCD CONTROLLER		066		962
	669	COMB SW	670		991	-	962
	670	STOP SW	ASCO CONTROLLER		990		931
	671	CLUTCH SW	CI UTCH SW	M/T	986 1	RR DEF CONTROLLER	901
	673	400	ASCO RELAY		996	-	106
	674	ASCO RELAY	661		866	~	977
	675	ASCD CONTROLLER	ENG ROOM H		ER.		
		a per se	ENG HOOM H		1	> < <	
	677	671	ENG HOOM H			» < <	





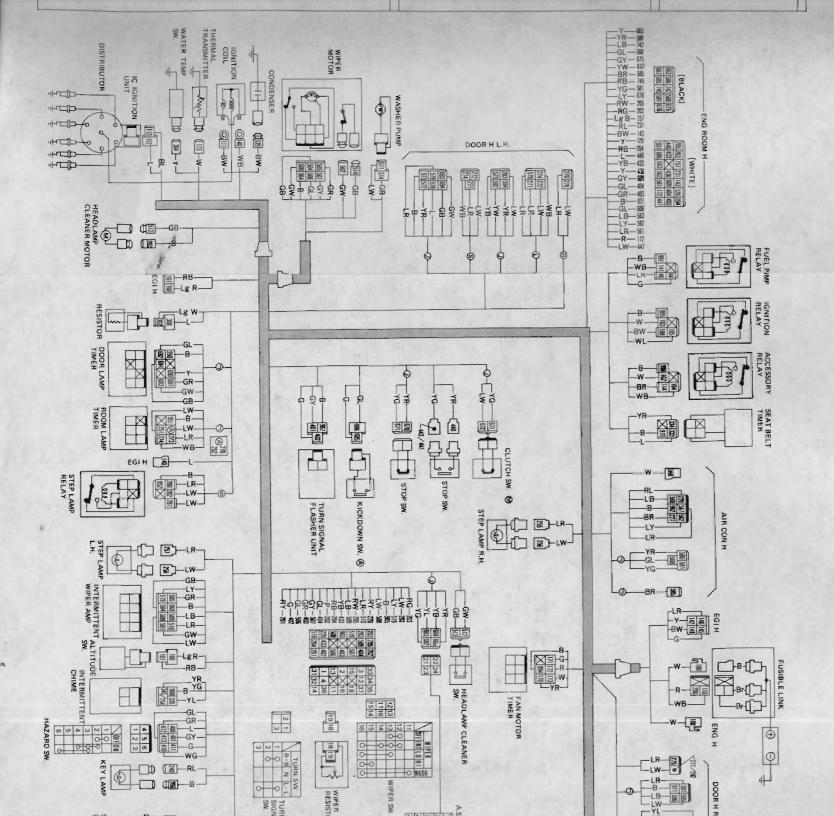


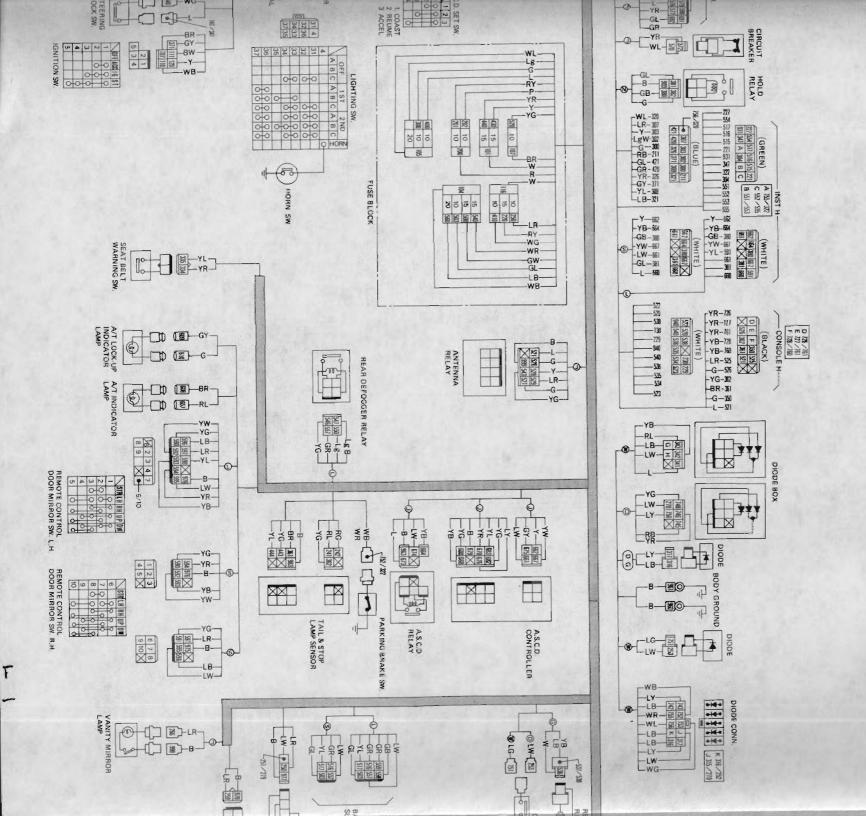
1983 DATSUN 280ZX MAIN HARNESS (NON-TURBO)

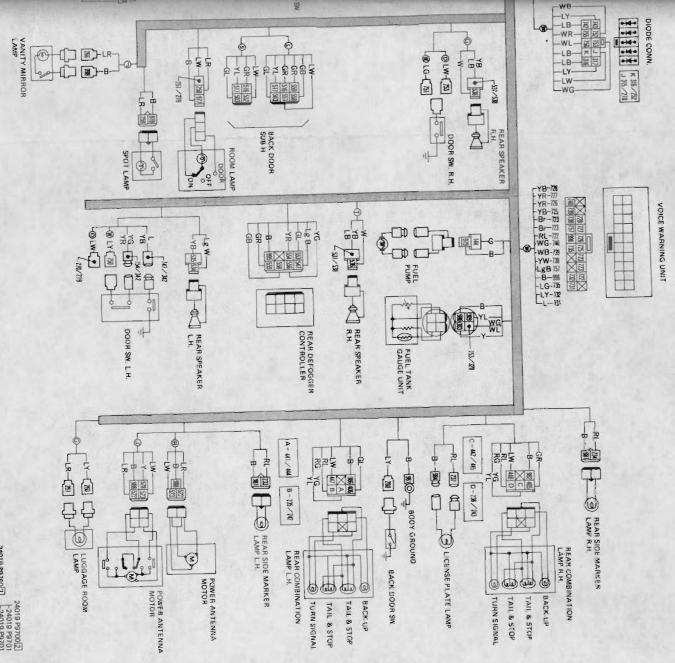
273 274 275	272	270	266	260	259	258	257	256	255	255	253	252	252	250	243	241	240	236	235	233	231	229	227	221	211	205	203	201	200	200	172	171	161	149	145	144	143	141	140	116	114	113	111	110	103	105	102	102	100	100
250 ROOM L TIMER 273	DOOR H LK	ROOM L TIMER	257	LUGGAGE ROOM	250	STEP LAMP	273	STEP LAMP RH	STEP LAMP AH	273	270	ROOM LAMP TIMER	ROOM LAMP TIMER	F/BLOCK	242	233	233	233	233	COMB SW	233	CONSOLE H	AIRCON H 233	733 233	204	COMB SW	COMIE SW	F/BLOCK	FILINK	LIGHTING SYSTEM	ENG ROOM H	300 300	ALTITUDE SW	ALTITUDE SW	EGIH	FUEL FUMP RELAY	149	120	IGN COIL	IGN SW	107	HIC IGN DIS	IGN SW	FILINK	IGN SW	F/BLOCK	F/BLOCK	566	ENG ROOM H	ENGINE ELECTRICAL SYS
DOOR H TH	251	DIODE BOX/DOOH SW LH	VANITY MIRROR	BIDOOR SW	SPOT LAMP	282	STEP LAMP LH	251	282	STEP LAMP HH	BIODE	DIGDE CONN	DIODE BOX	ROOM LAMP	RF COMBILIN	TAIL & STOP SENSOR	KEY LAMP	HR COMB L RH	RR COMB L LH	SIDE M LAMP LH	ENG ROOM H	221	ARCON H	INST H	INST H	ENG ROOM H	ENG ROOM H	COMB SW	F/BLOCK	TATION CONTRACTOR AND	INJ BLOWER TIMER	INJ BLOWER TIMER	EGIH	EGIH	FUEL PUMP RELAY	EGI H	ENG ROOM H	EGI II	EGIH	ENG ROOM H	ACC RELAY	11	IGN COIL	IGN SW	FIBLUCK	IGN RELAY	ACC RELAY	ACCRELAY	FALINK	
GL MODELS		GL MODY LS	ATT SCHIER MODELS			MODELS	GL MODELS		EXCEPT OF MODELS		100	_	¥	-				EXCEPT GL MODELS																		(4)									1					
506 COME SW			502 500	1.2	1	447 ENG ROOM H	446 497		443 STOP SW	A41 STOP SW		430 F/BLOCK		412 HAZARD SW			405 403	-	1544	c 71	400 SIGNAL SYSTEM		-	362 CONSOLE H	_	345 UUUH SW LH 347 345		341 STRG LOCK SW 342 DHOLLE BOX	-	-	333 400 334 SEAT BELT TIMER	326 334		-	-	317 DIODE CONN 317 DIODE		316 DIODE COMM		07 273	307 280	304 INST H			283 DOOH H LH 277 300 METCH, GAUGES AND WARNING SYSTEM	32	280 250 281 STEP RELAY	63.93	-	_
WIPER MOTOR WIPER MOTOR	WIPER MOTOR	B/DOOR SUB H	WIPER MOTOR	WIPER MOTOR		RR COMBLEN	ENG ROOM H		TAIL & STOP L SENSOR	RR COMB L LH	STOP SW	ENG ROOM H	INST H	403	402	HA COMB L LH	FIR COMB L RH	ENC ROOM H	COMB SW	HAZARD SW	HULD RELAT	HOLD RELAY	HOLD RELAY	TAIL & STOP L SENSOR	CONSOLE H	INT H	DIODE BOX	DODE BOX	STAG LOCK SW	INT CHIME	SEAT BELT TIMER	INST H	252	279	TANK UNIT GAUGE IS)	260	DIODE CONN	DIODE	TANK UNIT GAUGE	RESISTOR	INST H	WATER T SENSOR	INST H	INST H	NING SYSTEM	STEP L RELAY	STEP L RELAY	DOOR SW LH	270	DOOR N LN
			-	and the second second			OF MODELS	GL MODELS	GL MODELS	EXCEPT GL MODEL									- Inversion		I CANADA MUDEL	CANADA MODEL	CANADA MODEL				WARNING DISPLA	WARNING DISPLAY				mouters mith man	7 SEATER GL MOD	2 SEATER EXCEPT	MODELS WITH WAR	MODELS WITH WAR	2+2 SEATER WITH	MODELS WITH WAP	and a second sec	OL MODELS	EXCEPT GL MODEL		and the second	100000000000	GL MODELS	EXCEPT GL MODEL	EXCEPT GL MODEL	EXCEPT GL MODEL	GL MODELS	EXCEPT GL MODEL

		a state and a state of the stat				
VOICE WARNING	961 961	FUEL PUMP RELAY HILAMP OLEANEH INJ BLOWER TIMER RR DEF CONTROLLER	9966 1985 1986 1086 1086 1086 1086 1086 1086 1086 10			
CANADA	951 952 953 955 955 955	TAIL & STOP L SENSOR LICENSE LAMP IGN RELAY RR COMB L LH SIDE M LAMP LH MOTOR ANTENNA	GL MODELS 984 DL MODELS 985 GL MODELS 985 GL MODELS 985 GL MODELS 985 GL MODELS 985 985 985	INST H ASCD CONTROLLER ASCD CONTROLLER 670 ASCD CONTROLLER	- State and	58888
CANADA MODEL	8 8 8 8 8 8 8 8 8 8 8 8 8 8 8 8 8 8 8	HOLD RELAY TANK UNIT GAUGE SIDE M LAMP RH RR COMB L RH		INST H ASCO CONTROLLER INST H ENG ROOM H		86, 86
GL MODELS	962 916 917 917 917 917 961 917 961	DOOR H LH (PM) REMOCON M SW RH REMOCON M SW LH ROOM LAMP SPOT LAMP FUEL PUMP SUB H	AT 972 972 972 972 972 972 972 972	K D SW ENG ROOM H TORCON IND LAMP 227 L U IND	300 K D SW 233 TORCON IND LAMP ENG ROOM H	610 603 603 603 605 605 605 605 605 605 605 605 605 605
a woopers	925 965 965 965 965 965	COMB SW KEY LAMP TISIGNAL F/UNIT INT CHIME INT WIFFI AMP SEAT BELT TIMER SEAT BELT TIMER	GL MODELS GL MODELS GL MODELS GL MODELS GL MODELS GL MODELS 969 970 970 971	рооря н рн рооря н рн рооря н вн рооря н вн рооря н вн рооря н вн н н	REMOCON M SW LH REMOCON M SW RH REMOCON M SW RH REMOCON MIRROR SW 598	5995 5995
GL MODELS	BODY GROUND 931 965	AIRCON H AIRCON H ASCO RELAY WIPER MOTOR	EXCEPT DIGITAL METER 961 DIGITAL METER 962 GL MODELS 963 GL MODELS 963	NST H NC MIRROR SW RH DOOR H LH DOOR H LH	S90 598 REMOCON M SW LH REMOCON M SW LH	50 50 50 50 50 50 50 50 50 50 50 50 50 5
GL MODELS GL MODELS EXCEPT GL MODELS	931 950 953	INST H CONSOLE H ROCML TIMER ROCML TIMER STEP L RELAY			0006 H LH 0006 H LH 753 753 753	578 580 586
VOICE WARNING WOICE WARNING DISPLAY WARNING DISPLAY	ENG MOOM H CONSOLE H CONSOLE H	GROUND		ANCON N ENG ROOM H CUICUIT BHAKER DOOR H LH DOOR H RH	105 CIRCUIT BRAKER 912	570 571 572
VOICE WARNING VOICE WARNING VOICE WARNING	PARKING & SW TANK UNIT GAUGE INT CHIME DIODE CONN	DIOSE CONN DIODE CONN DOOR SWILH	752 754 755	AIHCON H ENG ROOM H ENG ROOM H	F/BLOCK AIRCON H 360	5, 5, 5, 5, 5,
VOICE WARNING WARNING DISPLAY WARNING DISPLAY WARNING DISPLAY	DOOR SW LH DIGIDE BOX DOOR SW LH DOOR SW LH	STG LOCK SW 754 DIODE BOX DIODE	DIGITAL METER 747 748 751	B/DOOR SUB H B/DOOR SUB H B/DOOR SUB H	990 HA DEF RELAY HR DEF CONTROLLER RR DEF CONTROLLER	559 559
WARNING DISPLAY	750 DIODE BOX	ENG ROOM H ENG ROOM H ENG ROOM H	L METER	INST H INST H INST H	RET CONTROLLER	552 554
VOICE WARNING VOICE WARNING VOICE WARNING VOICE WARNING		1673 754 667 752		CONSOLE H 590 PA DEF RELAY PA DEF RELAY PA DEF RELAY	F/BLOCK	MODEL 540 543 543 547 547
VOICE WARNING	CONSOLE H	CONSOLE H V/W UNIT	EXCEPT GL MODELS 726 GL MODELS 727 728	SPEAKER RH SPEAKCH RH CONDENSER	CONSOLE H 1111 1111	DISPLAY
VOICE WARNING	INST H V/W UNIT	405 233 V/W UNIT		250 SPEAKER LH SPEAKER LH	CONSOLE H	
GL MODELS GL MODELS	DOOR L TIMER DOOR L TIMER DOOR L TIMER	DOOR H LH DOOR H LH SUPPLEMENTAL NUMBER	GL MODELS 692 GL MODELS 694 694	CONSOLE H CONSOLE H 300 MOTOS ANTENNA	273 ANTENNA RELAY ANTENNA RELAY ANTENNA RELAY	526 527 527
GL MODELS GL MODELS GL MODELS	ASCD CONTROLLER ASCD CONTROLLER DOOR L TIMER DOOR L TIMER	COMB SW COMB SW 430 DOOR H RH	GL MODELS 682 591	CONSOLE H CONSOLE H MOTOR ANTENNA MOTOR ANTENNA	F/BLOCK ANTENNA RELAY CONSOLE H CONSOLE H	520 521 522 522
GL MODELS	SCD CONTROLLER	ASCD CONTROLLER	680) 677	B/DOOR SUB H B/DOOR SUB H INT WIPER AMP	INST H INST H COMB SW	516 519
GL MODELS GL MODELS	ASCO RELAY 661 ENG ROOM H	400 ASCD RELAY ASCD CONTROLLER	673 674 674 676	HILAMP CLEANER SW HILAMP CLEANER WASHER TANK		512 513 514
MIT	STOP SW	CLUTCH SW	671	INT WIPER AMP	WASHER TANK	510

T?





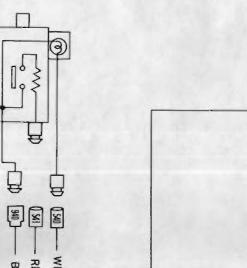


24019 P97602 27019 P9763 27019 P9763

24019 P9700[2] +24019 P9701 +24019 P9701 +24019 P9702 -24019 P9703

1983 DATSUN 280ZX CONSOLE HARNESS

944	940	900	544	542	541	540	538	536	535	534	532	531	530	526	525	524	523	522	521	521	520	500	362	361	360	354	353	352	350	300	269	230	229	200	NO.
DISP AMP	CIG LIGHTER	GROUND	MAINH	RADIO	230	MAIN H	542	RADIO	RADIO	RADIO	RADIO	MAIN H	RADIO	RADIO	RADIO	RADIO	ANT SW	ANT SW	ANT SW	ANT SW	MAINH	ACCESSORY SYSTEM	MAIN H	MAIN H	ENG ROOM H	230	ENG ROOM H	ENG ROOM H	MAINH	METER, GAUGES AND WARNING SYSTEM	230	MAIN H	MAINH	LIGHTING SYSTEM	FROM
940	MAIN H		INST H	INST H	CIG LIGHTER	CIG LIGHTER	MAIN H	MAINH	MAIN H	MAINH	INST H	INST H	MAIN H	MAINH	MAINH	520	MAINH	MAINH	MAINH	520	DECK		DISP AMP	DISP AMP	DISP AMP	DISP AMP	DISP AMP	DISP AMP	DISP AMP	ARNING SYSTEM	RADIO	RADIO	RADIO		TO
			GL MODEL	GL MODEL			GL MODEL								and a second sec	GL MODEL			GL MODEL	EXCEPT GL MODEL											GLMODEL			-	REMARKS

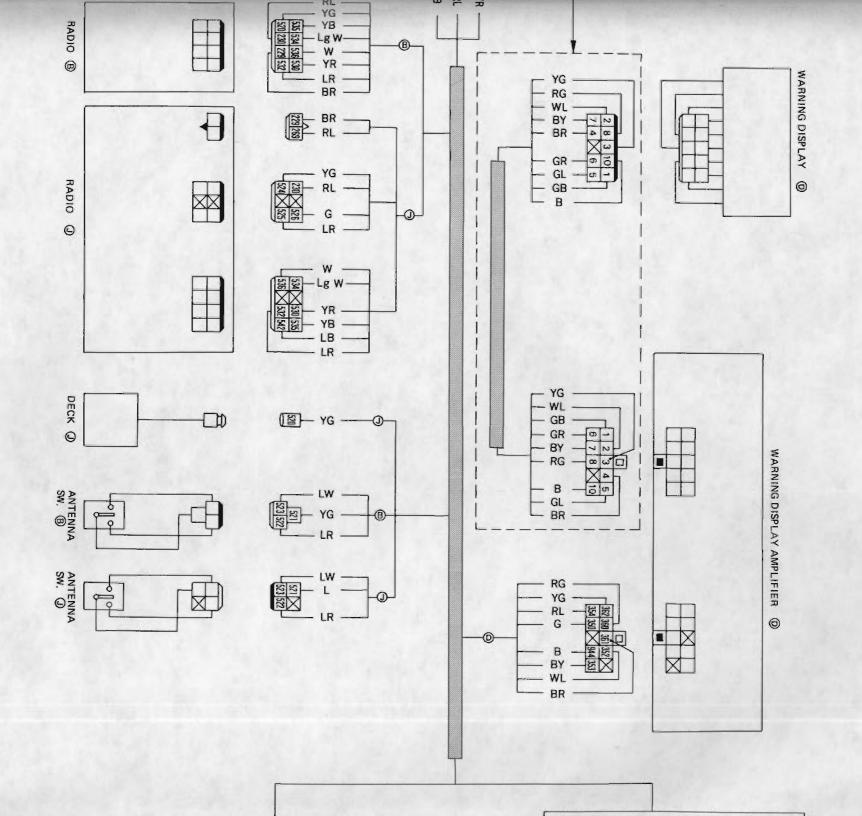


CIGARETTE LIGHTER

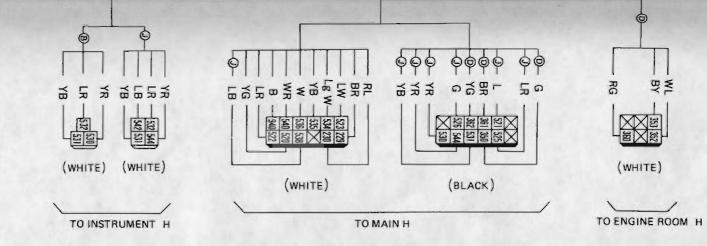
RI

WARNING DISPLAY

① GL MODELS
⑧ EXCEPT GL MODELS
⑨ WARNING DISPLAY

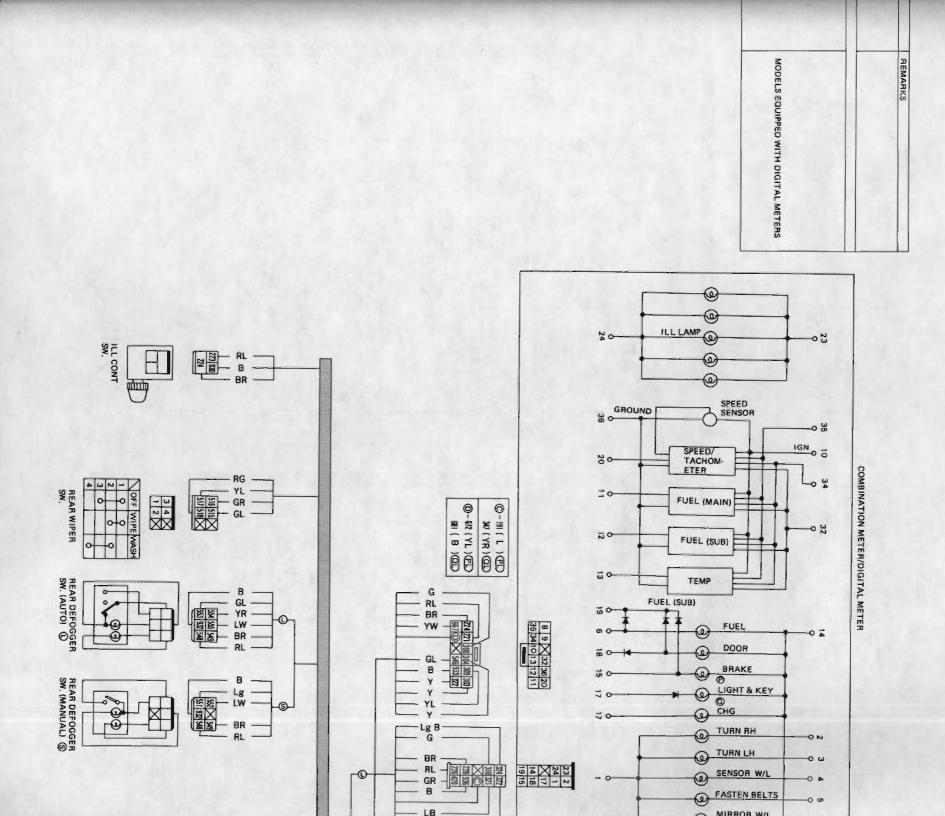


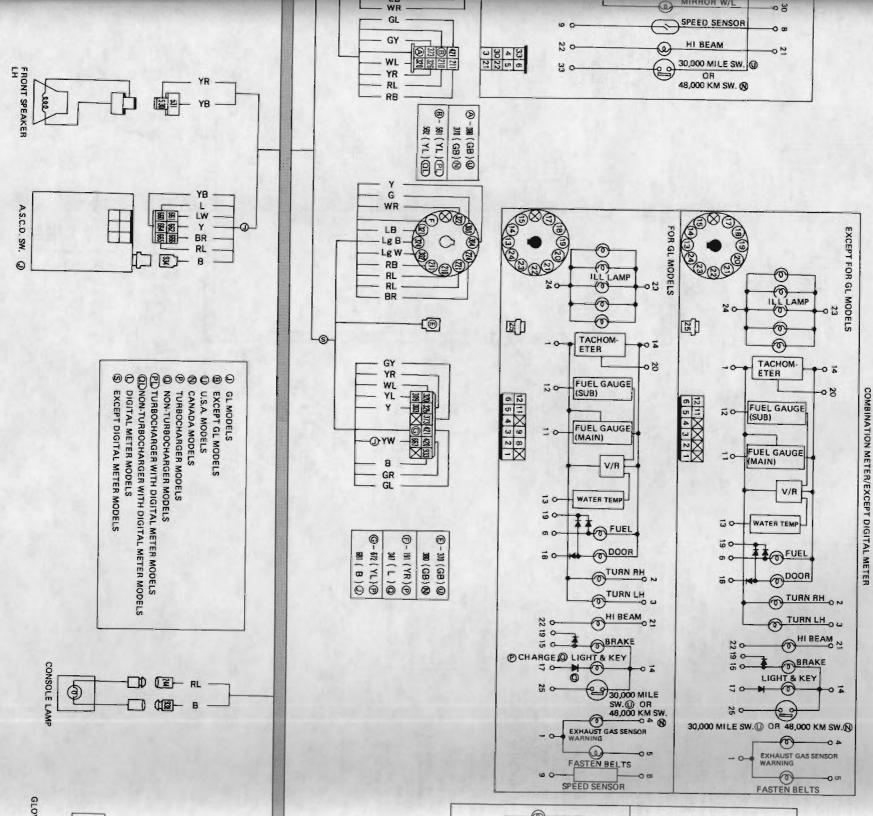
24023 P9100[2 L24023 P9100 24023 P9101[3 L24023 P9103 L24023 P9103 L24023 P9104

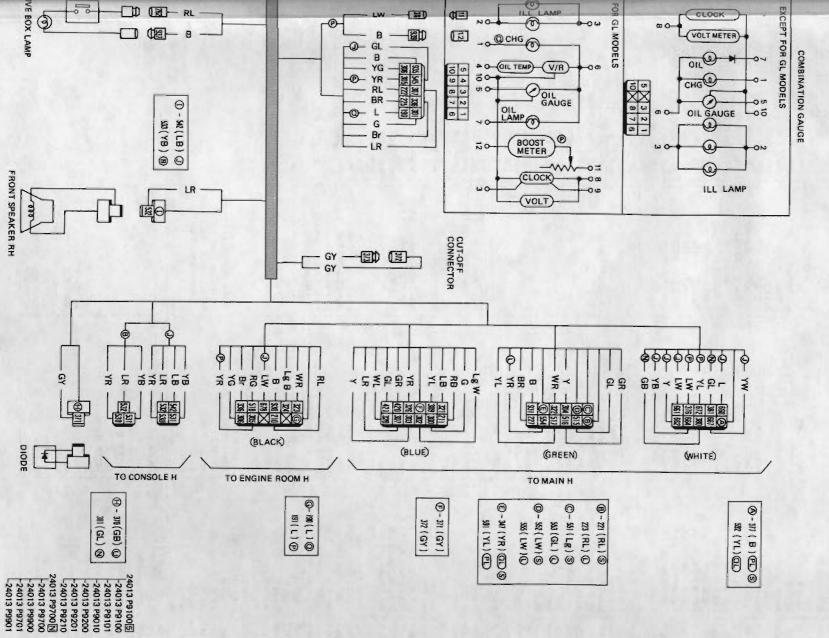


1983 DATSUN 280ZX INSTRUMENT HARNESS

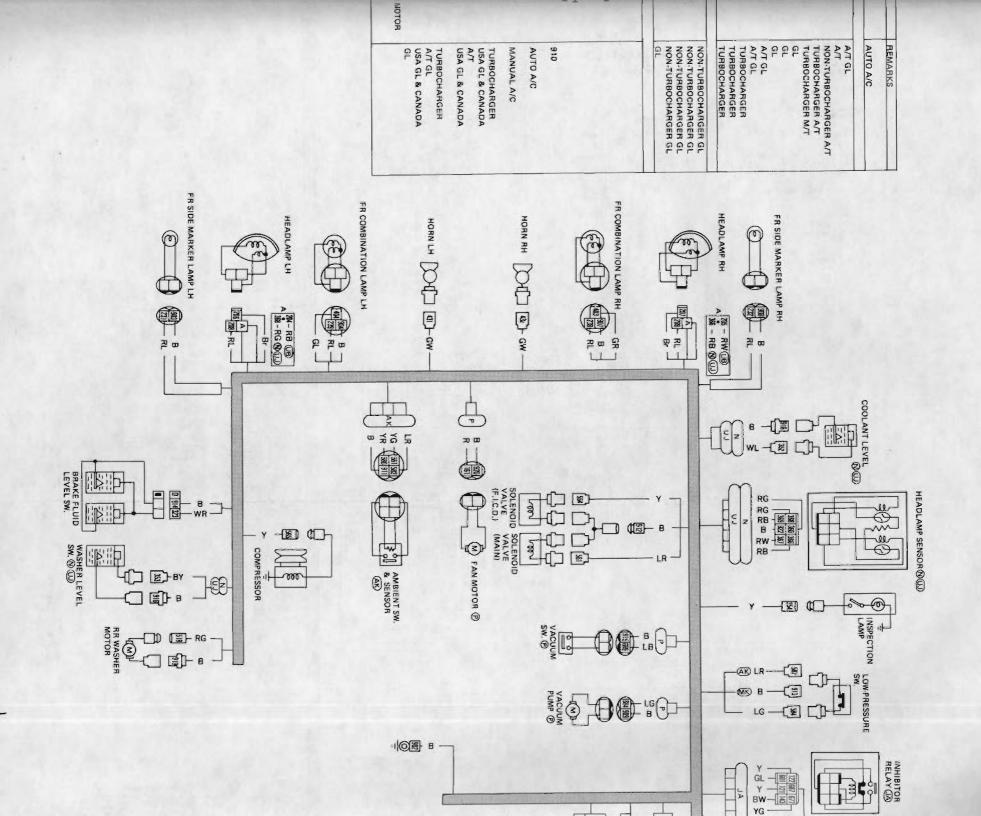
664 665	661 661	600 265	591	554	553	557	549	548	545	542	533	531	530	518	516	500	421	400	381	377	376	372	371	370	336	326	323	322	320	310	307	306	304	303	301	300	262	244	244	227	775	224	223	222	221	221	210	191	
ASCD SW MAIN H ASCD SW	ASCD SW	SUPPLEMENTAL NUMB	METER	RR DEF SW	RR DEF SW	RA DEF SW	224	223	515	AXER	SPEAKER (RH)	SPEAKER (LH)	SPEAKER (LH)	RR WIPER H	RA WIPER SW	ACCESSORY SYSTEM	MAIN H	SIGNAL SYSTEM	MAINH	MAIN H	MAIN H	METER	DIODE	METER	ENG ROOM H	MAIN H	ENG BOOM H	MAIN H	MAINH	METER	MAINH	ENG ROOM H	MAIN H	MAIN H	300	MAIN H	221	221 223	223	725 METER	METER	ILL UNIT	ILL UNIT	223	MAIN H 221	223	ENG ROOM H	ENG ROOM H	ENG BOOM H
MAIN H ASCD SW 223	_	MAIN		MAINH	MAINH	MAINH	RR DEF SW	DEF	GAUGE	CONSOLE H	S31	CONSOLE H	CONSOLE H	ENG ROOM H	MAINH	MARKE	METER	METER	DIODE	939	BOOST METER	CUT-OFF CONNECTOR	MAIN H	DIODE	GAUGE	METER	322 METER	METER	METER	300	GAUGE	GAUGE	METER	METER	GAUGE	METER	GLOVE BOX LAMP	GLOVE BOX LAMP	CONSOLE LAMP	MAIN H	223	METER	MAIN H	GAUGE	GAUGE	METER	METER	METER	SYSTEM
GL MODEL GL MODEL	GL MODEL	MODELS EQUIPPED WITH DIGITAL METERS	MODELS EQUIPPED WITH DIGITAL METERS	AUTO DEF	AUTO DEF	MANUAL DEF			MODELS FOURPED WITH DIGITAL METERS																					MODELS EQUIPPED WITH DIGITAL METERS			TURROCHARGER MODELS					MODELS EQUIPPED WITH ANALOG METERS	MODELS EQUIPPED WITH DIGITAL METERS	MODELS EDUNADED WITH DIGITAL METERS	MODELS EQUIPPED WITH DIGITAL METERS		MODELS EQUIPPED WITH ANALUG METERS	MODELS EQUIPPED WITH DIGITAL METERS	MODELS EQUIPPED WITH ANALOG METERS	EQUIPPED WITH		TURBOCHARGER MODELS	NON-THEROCHARGER MODELS
	194																	-				1																			939	937	926 GE6	934	526	931	900	678	667
																																									930	930	METER	930	930	930	GROUND	661 METER	METER
																																									BOOST METER	GLOVE BOX L	933 933	ASCD SW	METER	MAINH	ENG ROOM H	ENG ROOM H	MAINH

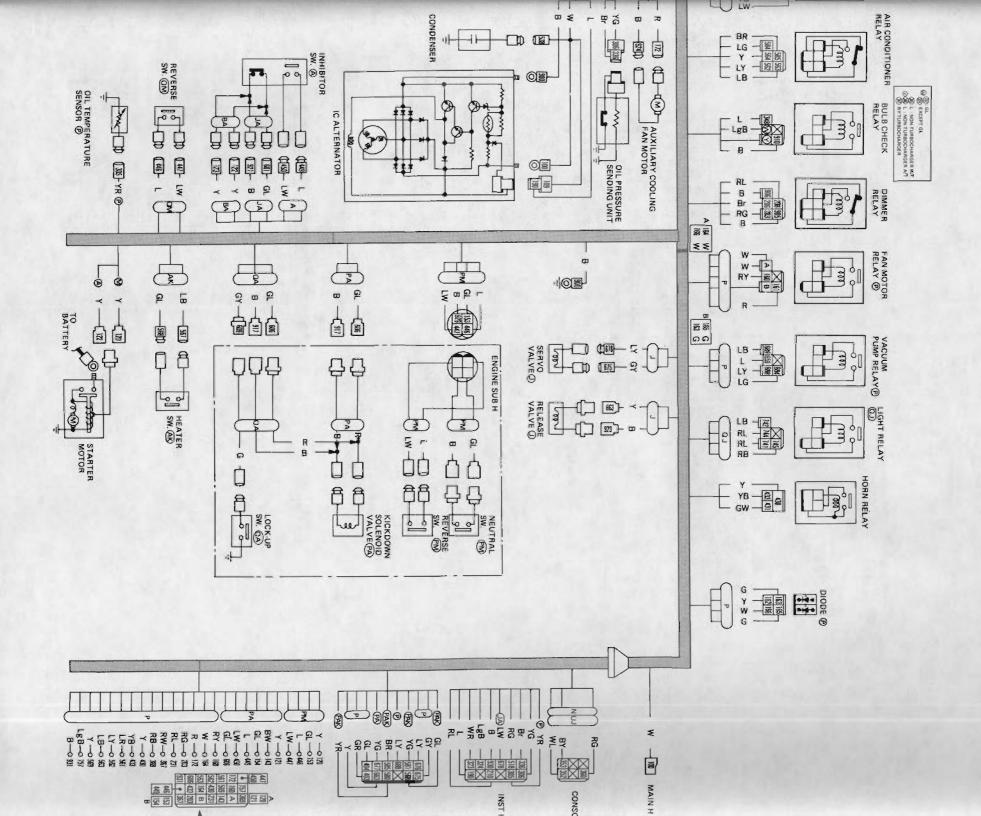


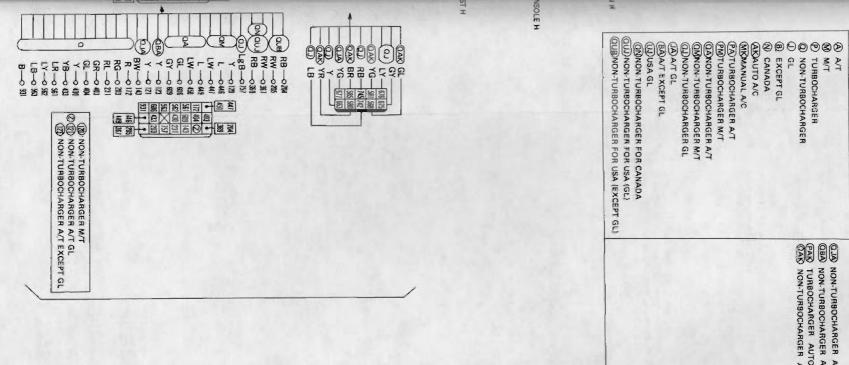




	400 SIGNAL SYSTEM 403 MAIN H 404 MAIN H 430 MAIN H 431 HORN LH 432 HORN RH 433 MAIN H 446 MAIN H 446 MAIN H 447 MAIN H 447 MAIN H 449 MAIN H		360 HEAD LAMP SEN 366 HEAD LAMP RH		345 BULB CHECK RELAY 346 BULB CHECK RELAY 347 BULB CHECK RELAY		306 INST H 323 INST H 324 INST H	5	ANNN		205 DIMMER RELAY		200 LIGHTING SYSTEM	166 FAN MOTOR RELAY 172 MAIN H 190 ALTERNATOR			160 FAN MOTOR RELAY	MAIN H	123 MAIN H 143 MAIN H	122 INHIB SW 122 INHIB SW	109 ALTERNATOR		NO. FROM
IPR WASHER MOTOR SOLENOID VALVE A/C RELAY A/C RELAY SOLENOID VALVE S64 HEATER SW HEATER SW MAIN H AMB SW	7764	HEAD LAMP SENSON HEAD LAMP SENSON		EL SENSOR CONSOLE H				METER, GAUGES AND WARNING STSTEM	FR SIDE MARKER LAMP RH FR COMBINATION LAMP RH FR COMBINATION LAMP LH INSPECTION L			HEAD LAMP LH		LAY AUXILIARY COOLING FAN MOTOR					INHIB SW	ST MOTOR ST MOTOR	INHIB RELAY	HICAL STSTEM MAIN H	M TO
AUTO A/C AUTO A/C TURBOCHARGER AUTO A/C AUTO A/C	NON-TURBOCHARGER M/T TURBOCHARGER M/T TURBOCHARGER M/T TURBOCHARGER M/T A/T A/T	USA GL & CANADA USA GL & CANADA USA GL & CANADA	USA GL & CANADA USA GL & CANADA	USA GL & CANADA	NON-TURBOCHARGER A/T	EXCEPT GL	ē	TURBOCHARGER				USA EXCEPT GL USA EXCEPT GL			TURBOCHARGER	TURBOCHARGER	TURBOCHARGER	TURBOCHARGER M/T	A/T EXCEPT GL	A/T EXCEPT GL	MIT		REMARKS
			930 931	14 - SA		917 918	914 916							742 L 742 L	4 +		-	675 N			909 N	1.00	
			931	006 006	907	900 921 905 903	919 905	912	907 VAC PUMP 905 905 907 908 920	900 905	FR SM LAMP 903	GROUND ALTERNATOR	MAIN H	231 LIGHT RELAY 741	SUPPLEMENTAL NUMBER	MAIN H	INST H	MAIN H	446 MAIN H	MAIN H	INHIB RELAY	V/C RELAY	FROM
			MAIN H	RELESSE VALVE	FAN MOTOR INHIB SW	ENG SUB H COOLANT LEVEL SENSOR	BRAKE FLOID LEVEL SW WASHER LEVEL SW	LOW PRESSURE SW	FR SIDE MARKER LAMP RH BULB CHECK RELAY AMB SW SOLENOID VALVE	DIMMER RELAY DIMMER RELAY	FR COMBINATION LAMP L	BODY EARTH 900	MAIN H BLUB CHECK RELAY	MAIN H LIGHT RELAY		VAC PUMP RELAY	INHIB RELAY	SERVO VALVE	RELEASE VALVE	VAC PUMP RELAY	INHIB SW	-	LOW PRESSURE SW







 QIA
 NON-TURBOCHARGER
 A/T
 GL

 QBA
 NON-TURBOCHARGER
 A/T
 EXCEPT

 (PAN)
 TURBOCHARGER
 AUTO
 A/C

 (QAN)
 NON-TURBOCHARGER
 AUTO
 A/C

GL

	4 1 1 1
NNNNNNNN	NNNNO
444444444	40007
ODDOOOOON	00000
	1220
NNNNNNN	NNNNG
	00000
588888888	Page
00000000000	000000
00000000	3228Z
JOG4QNJOL	OL A DE